## SUFFUSEII LED

### HOUSING

THE 3 1/2" INCH NOMINAL DEEP HSG TO BE FORMED FROM 20GA CRS. FINISHED BAKED WHITE ENAMEL (STANDARD) ALL FIXTURES ARE PRE-WIRED. ALL STEEL PARTS ARE PHOSPHATE TREATED FOR CORROSION RESISTANCE BEFORE PAINT PROCEDURE, THEN BAKED WITH SUPERIOR ADHESION FOR DURABILITY.

### LED MODULES

HIGHER EFFICACY UP TO 170 LPW WITH SERVICE LIFE GREATER THAN 60000(L70) HIGH COLOR RENDER AND EXCELLENT COLOR CONSISTENCY COLOR OPTIONS AVAILABLE FROM 27K TO 40K.

90 CRI LEDS AVAILABLE AS OPTIONAL

### **DRIVERS**

CONSTANT CURRENT, CLASS 2 UNIVERSAL INPUT: 120-277VAC SOUND RATED A, 54V OUTPUT 0-10V DIMMING STANDARD. DALI,ECOSYSTEM AND DMX DRIVERS ALSO AVAILABLE

### REFLECTOR

TO BE FORMED FROM 20GA CRS FINISH: BAKED WHITE ENAMEL WITH 90% REFLECTIVITY

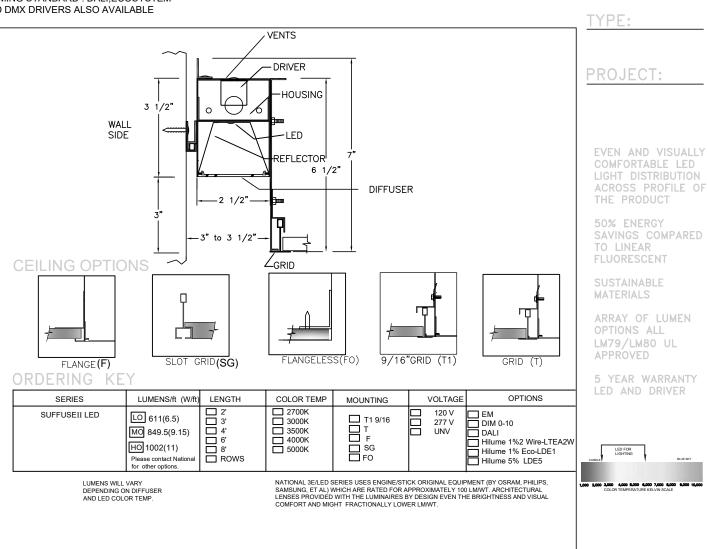
### MOUNTING

RECESSED MOUNTED SEE OPTIONS IN THE ORDERING KEY

### PRODUCT DESCRIPTION

THE SUFFUSEII LED INTEGRATES HIGH EFFICIENCY CONSTANT CURRENT LED TECHNOLOGY WITH A UNIQUE APPROACH TO LINEAR WALL WASHING AND GRAZING. THE ADVANCED DESIGN OF THE OPTICAL SYSTEM LED EMITS UNIFORM LIGHTING AND ILLUMINATES SHADOWS AND DARK CORNERS, DELIVERING CONTINUOUS UNINTERRUPTED LIGHT. 90° CORNERS, ARE AVAILABLE TO COMPLETE ANY CONFIGURATION OF FIXTURES.





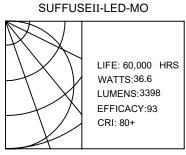


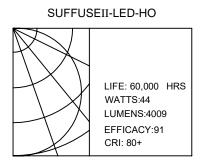
NJ 973-751-1600 NY 212-751-1600 FAX 973-751-4931 WWW.NATLTG.COM Modules and drivers are UL recognized components and RoHS compliant. LED modules also comply with IENSA LM-79 and LM-80 standards.

ROHS

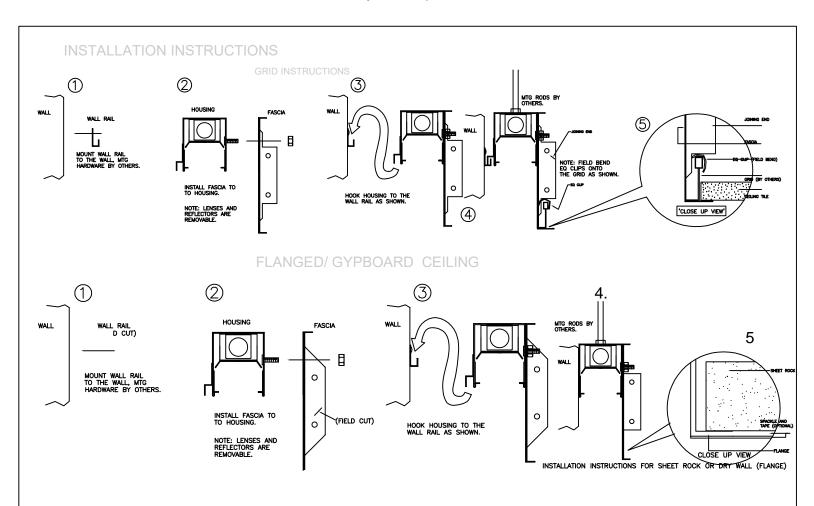


## SUFFUSEII-LED-LO LIFE: 60,000 HRS WATTS:26 LUMENS:2446 EFFICACY:94 CRI: 80+





All values are based on 4' Section. Contact National for Asymmetric Options.



### LIGHTING CONTROL SOLUTIONS

- 1. DIMMMING (0-10V, DALI Or Lutron)
- 0-10V Dimming Driver used as standard.
- Continuous Dimming up to 10%.
- Dimming wires not provided unless specified
- Contact National for Dali or Lutron Control system

### 2. Occ/DAYLIGHT/Vacancy/Bi-Level

- -Sensor-ready and compatible drivers provided.
- -Sensors can be field installed or could be installed in the fixtures
- -Bi-level dimming and Motion sensors also available

### 3. Compatibility:

National fixtures are compatible with Lutron, Philips Actilume, Magnum, Wattstopper, Hubbell , Leviton , Hytronik , Daintree & Enlighted Control System

# Outside Corner Wall Inside Corner



JOB NAME	
CATALOG: :	
TYPE:	