RDIA LED

HOUSING

TO BE FORMED FROM 20GA CRS FINISH: ECO WHITE (STANDARD) ALL STEEL PARTS ARE PHOSPHATE TREATED FOR CORROSION RESISTANCE BEFORE PAINT PROCEDURE, THEN BAKED WITH SUPERIOR ADHESION FOR DURABILITY

LED MODULES

HIGHER EFFICACY UP TO 170 LPW WITH SERVICE LIFE GREATER THAN 60000(L70) HIGH COLOR RENDER AND **EXCELLENT COLOR CONSISTENCY** COLOR OPTIONS AVAILABLE FROM 27K TO 40K.

90 CRI LEDS AVAILABLE AS OPTIONAL

CONSTANT CURRENT, CLASS 2 UNIVERSAL INPUT: 120-277VAC SOUND RATED A, 54V OUTPUT 0-10V DIMMING STANDARD DALI, ECOSYSTEM AND DMX DRIVERS ALSO AVAILABLE

TO BE FORMED FROM 20GA CRS FINISH: BAKED WHITE ENAMEL WITH 90% REFLECTIVITY

MOUNTING

FLANGE ,15/16 GRID(T) % GRID(T1)



LENS

FROSTED ACRYLIC LENS WITH MICRO LINEAR PRISMS. THE TYPE LENS IS COMBINATION OF CLEAR AND WHITE OPTICAL RESIN. LAY-IN TYPE IN CONCAVE. CONVEX OR FLAT.

THE CLASSICALLY SHAPED FIXTURE TRANSMITS A SEAMLESS DOME OF LIGHT. LED PODS ARE PLACED STRATEGICALLY ON THE CONTOURED REFLECTOR TO INSURE A COMPLETELY LUMINOUS SURFACE. **DOUBLE FRAME DOOR ENHANCES THE CLEAN** APPEARANCE OF THE ROUND RECESSED LUMINARE. **CONCAVE OR CONVEX LENSES ARE AVAILABLE.**

TYPE:

PROJECT:

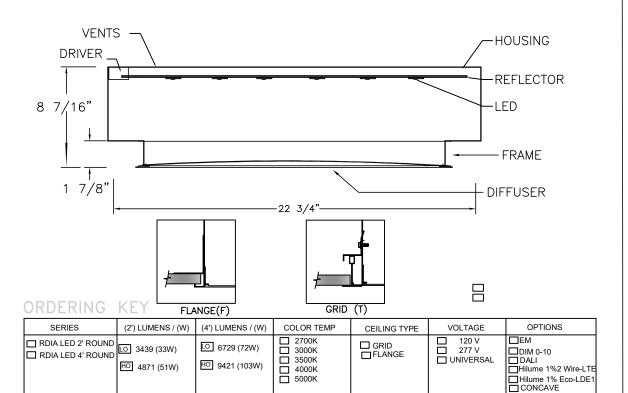
EVEN AND VISUALLY COMFORTABLE LED LIGHT DISTRIBUTION ACROSS PROFILE OF THE PRODUCT

50% ENERGY SAVINGS COMPARED **FLUORESCENT**

MATERIALS

ARRAY OF LUMEN OPTIONS ALL LM79/LM80 UL **APPROVED**

5 YEAR WARRANTY LED AND DRIVER









LUMENS WILL VARY DEPENDING ON DIFFUSER AND LED COLOR TEMP.







NATIONAL 3E/LED SERIES USES ENGINE/STICK ORIGINAL EQUIPMENT (BY OSRAM, PHILIPS, SAMSUNG, ET AL) WHICH ARE RATED FOR APPROXIMATELY 100 LM/WT. ARCHITECTURAL LENSES PROVIDED WITH THE LUMINAIRES BY DESIGN EVEN THE BRIGHTNESS AND VISUAL COMFORT AND MIGHT FRACTIONALLY LOWER LM/WT.



CONVEX





1000 2000 3000 4000 5000 6000 7000 8000 9000 10000 COLOR TEMPERATURE KELVIN SCALE

BLUE SKY

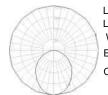




NJ 973-751-1600 NY 212-751-1600 FAX 973-751-4931

RDIA LED

PHOTOMETRIC DATA

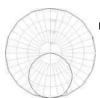


RDIA LED 2' ROUND-LO

LIFE -60000HRS LUMENS -3479 WATTS: 40 EFFICACY: 105 CRI: >80

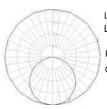


LIFE -60000HRS LUMENS -4871 WATTS: 51 EFFICACY: 96 CRI: >80



RDIA LED 4' ROUND-LO

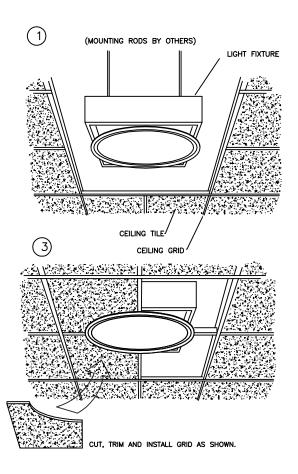
LIFE -60000HRS LUMENS -6729 WATTS: 72 EFFICACY: 93 CRI: >80



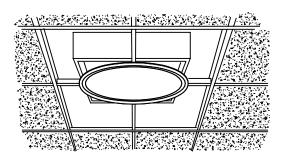
LIFE -60000HRS LUMENS -9555 WATTS: 103 EFFICACY:91 CRI: >80

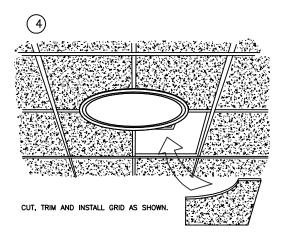
RDIA LED 4' ROUND-HO

MOUNTING/INSTALLATION INSTRUCTIONS



2 CUT, TRIM AND INSTALL GRID AS SHOWN.





LIGHTING CONTROL SOLUTIONS

- 1. DIMMMING (0-10V, DALI Or Lutron)
- 0-10V Dimming Driver used as standard.
- Continuous Dimming up to 10%.
- Dimming wires not provided unless specified
- Contact National for Dali or Lutron Control system

2. Occ/DAYLIGHT/Vacancy/Bi-Level

- -Sensor-ready and compatible drivers provided.
- -Sensors can be field installed or could be installed in the fixtures
- -Bi-level dimming and Motion sensors also available

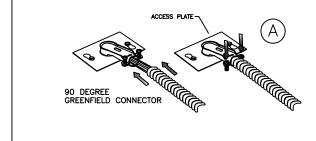
3. Compatibility:

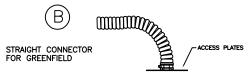
National fixtures are compatible with Lutron, Philips Actilume, Magnum, Wattstopper, Hubbell, Leviton, Hytronik, Daintree & Enlighted Control System



NATIONAL LIGHTING COMPANY, INC. 522 CORTLANDT ST. BELLEVILLE, NJ 07109

GREENFIELD OPTIONS





JOB NAME: CATALOG: TYPE:

NJ 973-751-1600 NY 212-751-1600 FAX 973-751-4931 WWW.NATLTG.COM