
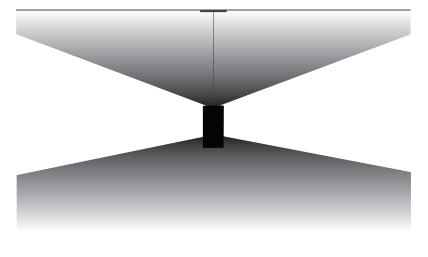


## NICHE 1NS DROP LENS

BY NATIONAL LIGHTING



LIGHT DISTRIBUTION



CERTIFICATIONS / TERMS



5 YEAR WARRANTY \*



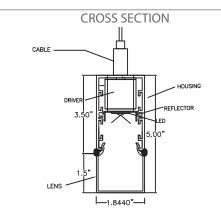


BUY AMERICAN AC T \* ALL COMPONENTS SERVICEABLE \*

TYPE PROJECT COMMENTS

DESCRIPTION

Companies, in all sectors, are demanding design elements that compliment open floor plans and open ceilings. The 1NS Drop Lens series is ideal for indirect applications such as open offices and communal areas. The 1NS Drop Lens, with its slick design, is the perfect architectural and mechanical complement to these spaces. The 1NS Drop Lens can be run in straight lines, right angles, rectangles and a myriad of other shapes. The LED light source works seamlessly with the natural, uncluttered work environments of today.



To be formed from 20GA Aluminum Finish: Baked white enamel (standard) Direct / Indirect Lighting (standard) All fixtures pre-wired All steel parts are phosphate treated for corrosion resistance before painting procedure and then baked with superior adhesion for durability

## 2. DRIVER

1. HOUSING

0-10V Dimming with a range of 10% - 100% (integral) Voltage: 120/277 VOLTS (universal) 50/60HZ CBM / ETL Certified CLASS 2 - Dual circuited UL/ETL Recognized components, ROHS Compliant with integral occ sensor

3. LED ARRAY

Mid power FR4 LED LM80 Tested (Factory installed) LED imaging not visible Flicker free (standard)

4. REFLECTOR

To be formed from 20GA Aluminum Finish: White (standard)

5. DIFFUSER

.125" frosted acylic dropped lens

| 212 21512   | 516   | 512/41/0/4404411 |                 | bor American Ale com one host be              |                 |                      |   |  |                                   |                   |
|---|---|------------------|-----------------|---|-----------------|----------------------|---|--|-----------------------------------|-------------------|
|   |   |                  |                 |   |                 |                      |   |  |                                   | ORDERING          |
| SERIES  | RIES LENGTH* OUTPUT* R                                    |                  | RATIO D/ID      | VOLTAGE                                       | CCT             | CRI - R9             | COLOR*                                      | MOUNTING                                 | OPTIONS                           |                   |
| NICHE 1NS DL  |   |                  |                 | UNV   |                 |                      |   |  |                                   |                   |
|   | XXXX FT<br>1'INCREMENTS<br>STARTING AT 2'<br>EX: 2' = 002 | 14W1320 LM/FT    | 10 100/00       | UNV $_{Volt}^{120-277}$                       | <b>27</b> 2700K | 80+ 80 CRI<br>R9 40  | W WHITE                                     | AC AIRCRAFT CABLE                        | SD DIM 0-10V                      | SC SINGLE CIRCUIT |
|   |   | 12W1135 LM/FT    | <b>75</b> 75/25 |   | <b>30</b> 3000K | 90 + 90 CRI<br>R9 50 | В власк                                     | P STEM MOUNT                             | S1 DIM TO 1% 0-10V                | DC DUAL CIRCUIT   |
|   |   | 10W945 LM/FT     | 64 60/40        |   | <b>35</b> 3500K |                      | S SILVER                                    | WM wall mount                            | L2 LUTRON 2-WIRE 1% DIM           |                   |
|   |   | 9W 850 LM/FT     | <b>55</b> 50/50 |   | <b>40</b> 4000K |                      | *C CUSTOM                                   | SM SURFACE MOUNT L3 LUTRON 3-WIRE 1% DIM |                                   | M                 |
|   |   | 7W 660 LM/FT     | 46 40/60        |   | <b>50</b> 5000K |                      | PROVIDE RAE                                 |  | DA DALI                           |                   |
|   |   |                  | <b>27</b> 25/75 |   | TW TUNABLE      |                      |   |  | OC OCCUPANCY SENSOR               |                   |
| * 5 YEAR PERFORMANCE BASED WARRANTY CONSULT FACTORY FOR DETAILS<br>* BUY AMERICA ACT COMPLIANT (2009 STANDARDS) 00/10 |   |                  | 01 00/100       | RGB COLOR TUNING<br>* ALL LENGTHS ARE NOMINAL |                 |                      | *OTHER FINISHES AVAILABLE - CONTACT FACTORY |  | EN ENLIGHTED (INTEGRAL OR REMOTE) |                   |
| * ALL INTERNAL PARTS ARE ACCESSABLE / SERVICEABLE (DRIVERS / LED BOARDS / QUICK CONNECTS)                             |   |                  |                 | * ALL LUMEN OUTPUT / WATTAGES ARE NOMINAL     |                 |                      |   |  | EM EMERGENCY PACK                 |                   |

NATIONAL LIGHTING COMPANY | 522 CORTLANDT ST, BELLEVILLE NJ 07109 | 973.751.1600 | WWW.NATLTG.COM