GLOW LED

HOUSING

THE 4 INCH DEEP HSG TO BE FORMED FROM 20GA CRS FORMED FROM 20GA CRS. FINISH BAKED WHITE ENAMEL (STANDARD). ALL FIXTURES ARE PRE-WIRED. ALL STEEL PARTS ARE PHOSPHATE TREATED FOR CORROSION RESISTANCE BEFORE PAINT PROCEDURE, THEN BAKED WITH SUPERIOR ADHESION FOR DURABILITY.

LED MODULES

HIGHER EFFICACY UP TO 170 LPW WITH SERVICE LIFE GREATER THAN 60000(L70) HIGH COLOR RENDER AND EXCELLENT COLOR CONSISTENCY COLOR OPTIONS AVAILABLE FROM 27K TO 40K.

90 CRI LEDS AVAILABLE AS OPTIONAL

DRIVERS

CONSTANT CURRENT, CLASS 2 UNIVERSAL INPUT: 120-277VAC SOUND RATED A, 54V OUTPUT 0-10V DIMMING STANDARD. DALI, ECOSYSTEM AND DMX DRIVERS ALSO AVAILABLE

MOUNTING

SURFACE MOUNT

LENS

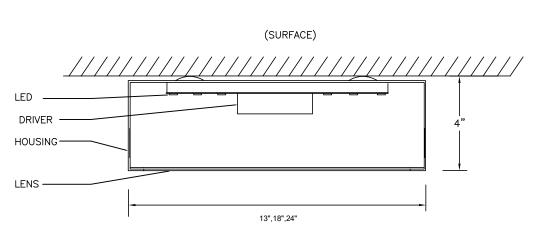
HIGH-EFFICIENCY MICROLENSES IN OPTICALLY CLEAR MATERIALS, PROVIDING SUPERB PERFORMANCE IN ANGLE CONTROL, EFFICIENCY, SOURCE HIDING AND AESTHETICS

PRODUCT DESCRIPTION

THE COMPACT FORM OF THE GLOW LED FIXTURE SERIES MAKE IT IDEAL FOR NUMEROUS APPLICATIONS. THE LED SOURCE GENERATES A BROAD EVEN DIRECT LIGHTING DISTRIBUTION WITH A HINT OF INDIRECT LIGHT. PERIMETER OFFICES, CORRIDORS, AND DORMITORY SPACES ARE AREAS OF USAGE FOR THE LED GLOW. 60000 HOURS OF LAMP LIFE AND EXCELLENT COLOR ARE THE PRODUCTS OF THE LED SYSTEM

LARGER TEMPLATES ARE AVAILABLE WITH FULLY
ILLUMINATED SURFACES. AN INDIRECT COMPONENT
IS AVAILABLE AS WELL WITH A PENDANT OR AIRCRAFT
CABLE MOUNTED VERSION.





SERIES	LUMENS / (W)	COLOR TEMP	MTG	VOLTAGE	OPTIONS
GLOW LED	LO 2505(24.5) MO 2830 (35W) 18X18 HO 3341 (39W) 24X24	☐ 2700K ☐ 3000K ☐ 3500K ☐ 4000K ☐ 5000K	SURFACE MOUNT	☐ 120 V ☐ 277 V ☐ UNIVERSAL	□ EM □ DIM 0-10 □ DALI □ .3DA-3Wire or Eco1% □ LDE1 - Eco1% □ SENSOR(OCC/VAC)

LUMENS WILL VARY DEPENDING ON DIFFUSER AND LED COLOR TEMP. NATIONAL 3E/LED SERIES USES ENGINE/STICK ORIGINAL EQUIPMENT (BY OSRAM, PHILIPS, SAMSUNG, ET AL) WHICH ARE RATED FOR APPROXIMATELY 100 LMWT. ARCHITECTURAL LENSES PROVIDED WITH THE LUMINAIRES BY DESIGN EVEN THE BRIGHTNESS AND VISUAL COMFORT AND MIGHT FRACTIONALLY LOWER LIMWT.

TYPE:

PROJECT:

EVEN AND VISUALLY COMFORTABLE LED LIGHT DISTRIBUTION ACROSS PROFILE OF THE PRODUCT

50% ENERGY SAVINGS COMPARED TO LINEAR FLUORESCENT

SUSTAINABLE MATERIALS

ARRAY OF LUMEN OPTIONS ALL LM79/LM80 UL APPROVED

5 YEAR WARRANTY LED AND DRIVER
















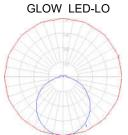




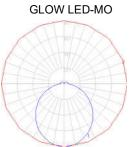
BELLEVILLE, NJ 07109

NJ 973-751-1600 NY 212-751-1600 FAX 973-751-4931 WWW.NATLTG.COM





LIFE: 60,000 HRS WATTS: 25 LUMENS: 2215 EFFICACY: 102 CRI: 80+

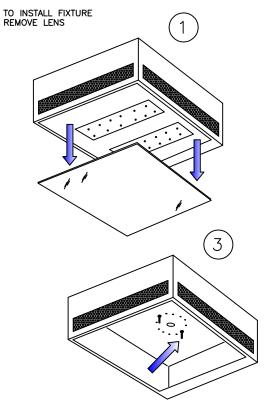


LIFE: 60,000 HRS WATTS: 32.5 LUMENS:3341 EFFICACY:103 CRI: 80+

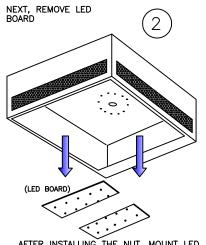


LIFE: 60,000 HRS WATTS: 44.2 LUMENS: 4677 EFFICACY:106 CRI: 80+

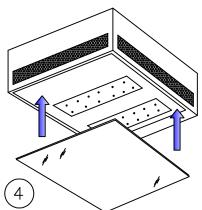
INSTALLATION INSTRUCTIONS



INSTALL ONE OF THE NUT MISSING FROM THIS SCREW.



AFTER INSTALLING THE NUT, MOUNT LED BOARD AND LENS BACK INTO THE HOUSING



LIGHTING CONTROL SOLUTIONS

- 1. DIMMMING (0-10V, DALI Or Lutron)
- 0-10V Dimming Driver used as standard.
- Continuous Dimming up to 10%.
- Dimming wires not provided unless specified
- Contact National for Dali or Lutron Control system

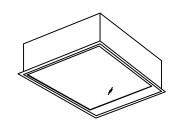
2. Occ/DAYLIGHT/Vacancy/Bi-Level

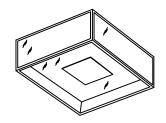
- -Sensor-ready and compatible drivers provided.
- -Sensors can be field installed or could be installed in the fixtures
- -Bi-level dimming and Motion sensors also available

3. Compatibility:

National fixtures are compatible with Lutron, Philips Actilume, Magnum, Wattstopper, Hubbell , Leviton , Hytronik , Daintree & Enlighted Control System

OTHER OPTIONS







NATIONAL LIGHTING NJ 973-751-1600
COMPANY, INC. NY 212-751-1600
522 CORTLANDT ST. FAX 973-751-4931
BELLEVILLE, NJ 07109 WWW.NATLTG.COM

JOB NAME:
CATALOG:
TYPE: