COVE 33 LED

HOUSING

THE 3 INCH DEEP HSG TO BE FORMED FROM 20GA CRS FORMED FROM 20GA CRS. FINISH BAKED WHITE ENAMEL (STANDARD). ALL FIXTURES ARE PRE-WIRED. ALL STEEL PARTS ARE PHOSPHATE TREATED FOR CORROSION RESISTANCE BEFORE PAINT PROCEDURE, THEN BAKED WITH SUPERIOR ADHESION FOR DURABILITY.

LED MODULES

HIGHER EFFICACY UP TO 170 LPW
WITH SERVICE LIFE GREATER THAN
60000(L70) HIGH COLOR RENDER AND
EXCELLENT COLOR CONSISTENCY
COLOR OPTIONS AVAILABLE FROM
27K TO 40K.
90 CRI LEDS AVAILABLE AS OPTIONAL

DRIVERS

CONSTANT CURRENT, CLASS 2 UNIVERSAL INPUT: 120-277VAC SOUND RATED A, 54V OUTPUT 0-10V DIMMING STANDARD. DALI, ECOSYSTEM AND DMX DRIVERS ALSO AVAILABLE

REFLECTOR

TO BE FORMED FROM 20GA CRS FINISH: BAKED WHITE ENAMEL WITH 90% REFLECTIVITY

MOUNTING

COVE/WALL

PRODUCT DESCRIPTION

THE COVE 33 SERIES IS DESIGNED FOR COVE AND WALL SLOT APPLICATIONS. THE CONCEALED LED CV33 CAN BE INSTALLED IN A FIELD CONSTRUCTED ARCHITECTURAL COVE. THE OPTICAL ASSEMBLY DELIVERS ASYMMETRIC BEAM PROJECTIONS BROAD LIGHT DISTRIBUTION. INDIVIDUAL UNITS CAN BE PLACED END TO END WITHOUT SOCKET SHADOWS, GENERATING A UNIFORM LIGHT DISTRIBUTION.

THE COVE 33 PROVIDES HIGH PERFORMANCE LED LIGHTING EMANATING FROM A LOW PROFILE ARCHITECTURAL LIGHT SOURCE. THE INTEGRAL REFLECTOR PROJECTS LED LIGHTING INTO THE SPACE AT HIGH ANGLES.

TYPE:

PROJECT:

EVEN AND VISUALLY COMFORTABLE LED LIGHT DISTRIBUTION

ACROSS PROFILE OF THE PRODUCT

50% ENERGY SAVINGS COMPARED

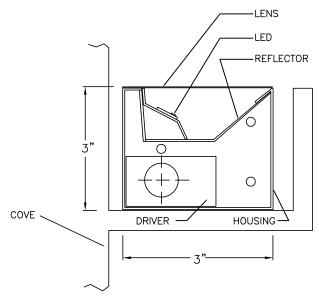
TO LINEAR

MATERIALS

APPROVED

ARRAY OF LUMEN OPTIONS ALL LM79/LM80 UL

5 YEAR WARRANTY LED AND DRIVER



ORDERING KEY

SERIES	LUMENS/ft (W/ft)	LENGTH	COLOR TEMP	MOUNTING	VOLTAGE	OPTIONS
COVE33LED	LO 531.25 (6.25) MO 743(8.4) HO 903.25(10)	4' 8' ROWS	☐ 2700K** ☐ 3000K ☐ 3500K ☐ 4000K ☐ 5000K	CV - COVE	120 V 277 V UNIVERSAL	EM DIM 0-10 DALI Hillume 1% LTEA2W Hillume 1% Eco-LDE1 Hillume 5% LDE5

LUMENS WILL VARY DEPENDING ON DIFFUSER AND LED COLOR TEMP. NATIONAL 3E/LED SERIES USES ENGINE/STICK ORIGINAL EQUIPMENT (BY OSRAM, PHILIPS, SAMSUNG, ET AL) WHICH ARE RATED FOR APPOXIMATELY 100 LMWT. ARCHITECTURAL LENSES PROVIDED WITH THE LUMINAISES BY DESIGN EVEN THE BRIGHTNESS AND VISUAL COMFORT AND MIGHT FRACTIONALLY LOWER LMWT.

LED FOR LIGHTING LED FOR LIGHTING LIGHTING LIGHTING LIGHTING LIGHTING LIGHTING COLOR 2,000 3,000 4,000 10,000 4,000 10,000 COLOR TEMPERATURE RELIVIN SOLE

















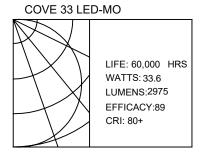
BELLEVILLE, NJ 07109

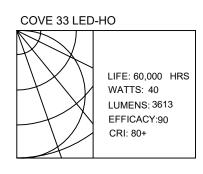
NJ 973-751-1600 NY 212-751-1600 FAX 973-751-4931 WWW.NATLTG.COM

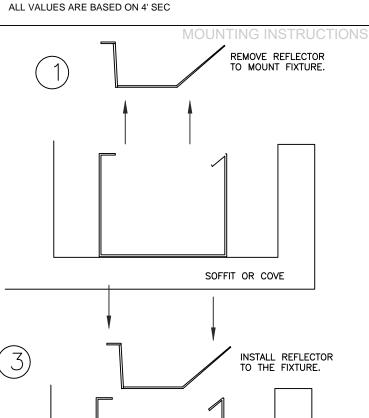


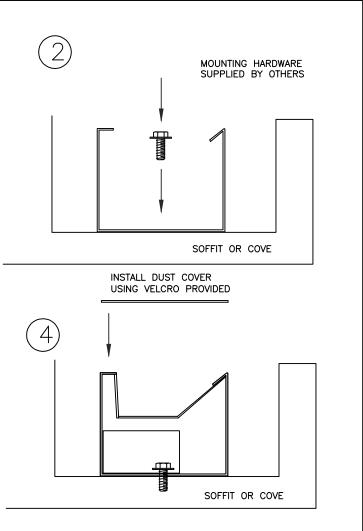
PHOTOMETRIC DATA COVE 33 LED-LO LIFE: 60,000 HRS WATTS:25 LUMENS:2215 EFFICACY:85 CRI: 80+











LIGHTING CONTROL SOLUTIONS

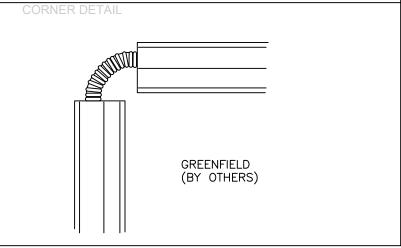
- 1. DIMMMING (0-10V, DALI Or Lutron)
- 0-10V Dimming Driver used as standard.
- Continuous Dimming up to 10%.
- Dimming wires not provided unless specified
- Contact National for Dali or Lutron Control system

2. Occ/DAYLIGHT/Vacancy/Bi-Level

- -Sensor-ready and compatible drivers provided.
- -Sensors can be field installed or could be installed in the fixtures
- -Bi-level dimming and Motion sensors also available

3. Compatibility:

National fixtures are compatible with Lutron, Philips Actilume, Magnum, Wattstopper, Hubbell, Leviton, Hytronik, Daintree & Enlighted Control System





NATIONAL LIGHTING COMPANY, INC. 522 CORTLANDT ST. BELLEVILLE, NJ 07109

SOFFIT OR COVE

NJ 973-751-1600 NY 212-751-1600 FAX 973-751-4931 WWW.NATLTG.COM