AFFINE 2x2 LED

HOUSING

TO BE FORMED FROM 20GA CRS FINISH: ECO WHITE (STANDARD) ALL STEEL PARTS ARE PHOSPHATE TREATED FOR CORROSION RESISTANCE BEFORE PAINT PROCEDURE, THEN BAKED WITH SUPERIOR ADHESION FOR DURABILITY

LED MODULES

HIGHER EFFICACY UP TO 170 LPW WITH SERVICE LIFE GREATER THAN 60000(L70) HIGH COLOR RENDER AND **EXCELLENT COLOR CONSISTENCY** COLOR OPTIONS AVAILABLE FROM 27K TO 40K

90 CRI LEDS AVAILABLE AS OPTIONAL

CONSTANT CURRENT, CLASS 2 UNIVERSAL INPUT: 120-277VAC SOUND RATED A, 54V OUTPUT 0-10V DIMMING STANDARD DALI, ECOSYSTEM AND DMX DRIVERS ALSO AVAILABLE

REFLECTOR

TO BE FORMED FROM 20GA CRS FINISH: BAKED WHITE ENAMEL WITH 90% REFLECTIVITY

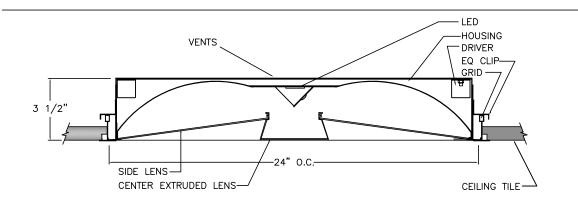
MOUNTING

FLANGE, SLOT GRID FLANGELESS, 15/16 GRID(T) %₁₆ GRID(T1)

PRODUCT DESCRIPTION

THE AFFINE LED 2'X2' COMBINES DIGITAL LED LIGHTING WITH HIGH PERFORMANCE AFFINE OPTICAL DESIGN. THE ADVANCE DESIGN OF THE LED AFFINE 2X2 OFFERS HIGH EFFICIENCY, 60000 HOURS OF LIFE AND EXCELLENT COLOR FOR GENERAL AND AMBIENT LIGHTING APPLICAITONS. THE LINEAR INTEGRAL PRISMS OF THE TRANSLUCENT LENS DISTRIBUTES LIGHT EVENLY INTO THE SPACE WHILE MINIMIZING CONTRAST BETWEEN THE FIXTURE AND CEILING

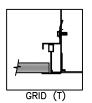


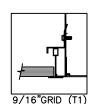


CEILING OPTIONS









ORDERING KEY

ORDERING RET					
SERIES	LUMENS (WATTS)	COLOR TEMP	CEILING TYPE	VOLTAGE	OPTIONS
AFF22LED	LO 2457 (26) MO 3520 (38) HO 4256 (45.02) Please contact National for other options.	2700K** 3000K 3500K 4000K 5000K Contact National For 2700K Option	□ T □ F □ SG □ T1	☐ 277 V ☐ UNIVERSAL	□EM □0-10V □DALI □L0E1 - Eco1% □L3DA-3Wire or Eco1% □SENSOR(OCC/VAC) □TAILS

DEPENDING ON DIFFUSER AND LED COLOR TEMP.

NATIONAL 3E/LED SERIES USES ENGINE/STICK ORIGINAL EQUIPMENT (BY OSRAM, PHILIPS, SAMSUNG, ET AL) WHICH ARE RATED FOR APPROXIMATELY 150 LMWT. ARCHITECTURAL LENSES PROVIDED WITH THE LUMINAIRES BY DESIGN EVEN THE BRIGHTNESS AND VISUAL COMFORT AND MIGHT FRACTIONALLY LOWER LM/WT















PROJECT:

EVEN AND VISUALLY COMFORTABLE LED LIGHT DISTRIBUTION ACROSS PROFILE OF THE PRODUCT

50% ENERGY SAVINGS COMPARED TO LINEAR

MATERIALS

ARRAY OF LUMEN OPTIONS ALL LM79/LM80 UL APPROVED

5 YEAR WARRANTY LED AND DRIVER





522 CORTLANDT ST. BELLEVILLE, NJ 07109 WWW.NATLTG.COM

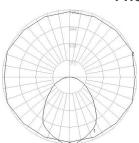
NJ 973-751-1600 NY 212-751-1600 FAX 973-751-4931





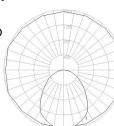
AFFINE2X2 LED

PHOTOMETRIC DATA



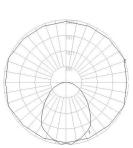
AFFINE 2X2 LED-LO

LIFE: 60,000 HRS WATTS:26 LUMENS:2457 EFFICACY:94.5 CRI: 80+



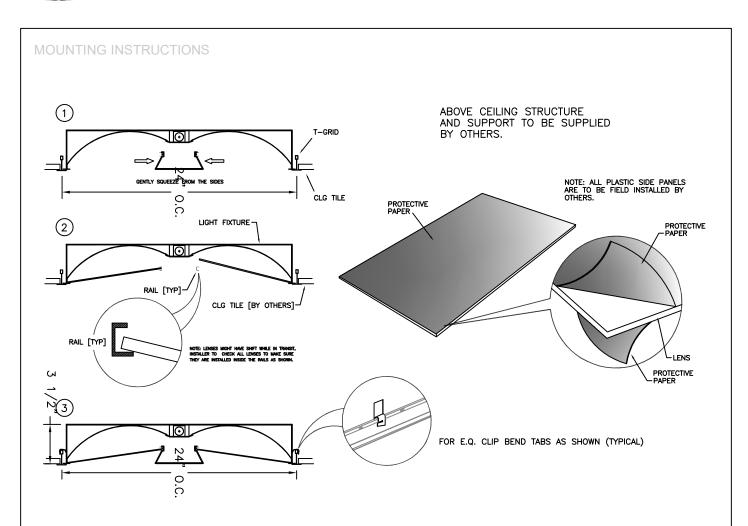
AFFINE 2X2 LED-MO

LIFE: 60,000 HRS WATTS:38 LUMENS:3520 EFFICACY:92 CRI: 80+



AFFINE 2X2 LED-HO

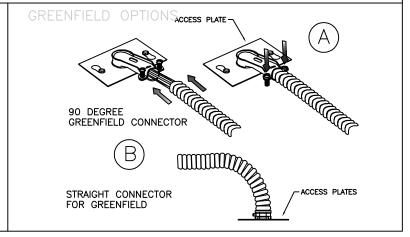
LIFE: 60,000 HRS WATTS:45.02 LUMENS:4256 EFFICACY:94.05 CRI: 80+



LIGHTING CONTROL SOLUTIONS

- 1. DIMMMING (0-10V, DALI Or Lutron)
- 0-10V Dimming Driver used as standard.
- Continuous Dimming up to 10%.
- Dimming wires not provided unless specified
- Contact National for Dali or Lutron Control system
- 2. Occ/DAYLIGHT/Vacancy/Bi-Level
- -Sensor-ready and compatible drivers provided.
- -Sensors can be field installed or could be installed in the fixtures
- -Bi-level dimming and Motion sensors also available
- 3. Compatibility:

National fixtures are compatible with Lutron, Philips Actilume, Magnum, Wattstopper, Hubbell , Leviton , Hytronik , Daintree & Enlighted Control System





NATIONAL LIGHTING COMPANY, INC. 522 CORTLANDT ST. BELLEVILLE, NJ 07109 NJ 973-751-1600 NY 212-751-1600 FAX 973-751-4931 WWW.NATLTG.COM JOB NAME:
CATALOG:
TYPE: