# **AFFINE 225 24 LED**

THE SLEEK 2.25" DEEP LED HOUSING WILL FIT INTO 95% OF EXISTING CEILINGS, FORMED FROM 20GA CRS MATERIAL. FINISH: WHITE (STANDARD) POWDER COATED ALL FIXTURES ARE PRE—WIRED. ALL STEEL PARTS ARE PHOSPHATE TREATED FOR CORROSION RESISTANCE BEFORE PAINT PROCEDURE, THEN BAKED WITH SUPERIOR ADHESION FOR DURABILITY.

### LED MODULES

MID POWER FR4 LED LM79/LM80 (INSTALLED 3000K, 3500K, 4000K) 2 LIGHT CROSS SECTION LED ARRAY

LED ELECTRONIC DRIVER (POWER SUPPLY) VOLTAGE: 120V-277V (UNIVERSAL) CLASS 2 HIGH EFFICIENCY DRIVER UL RECOGNIZED AND ROHS COMPLIANCE

ARCHITECTURALLY DESIGNED HIGHLY EFFICIENT 20 GAUGE STEEL REFLECTOR FINISHED IN A ECO-LED POWDER TO ELIMINATE ANY HOT SPOTS OR STRIATIONS. THE RABBETED REFLECTOR/PLASTIC EDGE PROVIDES UNINTERRUPTED LIGHT ACROSS THE SURFACE.

## MOUNTING

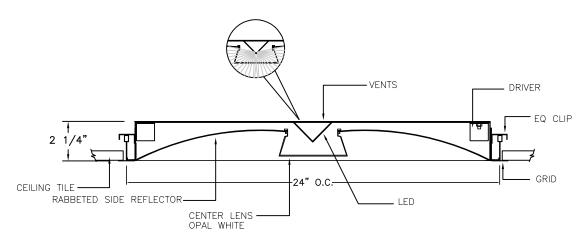
15/16" GRID (T), SLOT GRID (DFL), 9/16"GRID (T1), FLANGE

# **PRODUCT**

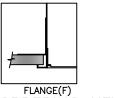
PRODUCT DESCRIPTION
THE AFFINE 225 MEETS TODAYS ILLUMINATION REQUIREMENTS SET BY ARCHITECTS, ENGINEERS, LIGHTING CONSULTANTS AND UTILITIES IN A COMPETITIVE SHALLOW 2.25" HIGH

PERFORMANCE MODE. CONTEMPORARY STYLING AND SUPERIOR ENERGY SAVINGS DEFINE THE UNIT. THE EXTRUDED LINEAR INTEGRAL PRISMS EMBEDDED IN THE SATIN WHITE CENTER DIFFUSER DISTRIBUTES LIGHT EVENLY INTO THE SPACE. TONGUE AND GROOVE CONSTRUCTION IS CHARACTERISTIC OF THE REFLECTOR/LENS JOINT.

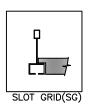




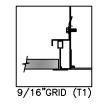
### **CEILING OPTIONS**











SERIES	LUMENS / (WATTS)	COLOR TEMP	CEILING TYPE	VOLTAGE	OPTIONS
AFF225 24	MO 4632 (48W) HO 6546 (63W)	☐ 2700K* ☐ 3000K ☐ 3500K ☐ 4000K ☐ 5000K	T F SG		□ EM □ DIM 0-10 □ DALI □ LDE1 - Eco1% □ J3DA-3Wire orEco1% □ SENSOR(OCC/VAC) □ TAILS

LUMENS WILL VARY DEPENDING ON DIFFUSER AND LED COLOR TEMP. NATIONAL 3E/LED SERIES USES ENGINE/STICK ORIGINAL EQUIPMENT (BY OSRAM, PHILIPS, SAMSUNG, ET AL) WHICH ARE RATED FOR APPROXIMATELY 100 LMWT. ARCHITECTURAL LENSES PROVIDED WITH THE LUMINAINES BY DESIGN EVEN THE BRIGHTNESS AND VISUAL COMFORT AND MIGHT FRACTIONALLY LOWER LMWT.

















522 CORTLANDT ST. BELLEVILLE, NJ 07109

NJ 973-751-1600 NY 212-751-1600 FAX 973-751-4931 WWW.NATLTG.COM

PROJECT:

EVEN AND VISUALLY COMFORTABLE LED ACROSS PROFILE OF THE PRODUCT

50% ENERGY SAVINGS COMPARED TO LINEAR

MATERIALS

ARRAY OF LUMEN OPTIONS ALL LM79/LM80 UL **APPROVED** 

5 YEAR WARRANTY LED AND DRIVER



